### FINAL FORMS I



UNIQUE TRIMS AND SHAPES IN PREFINISHED ALUMINUM

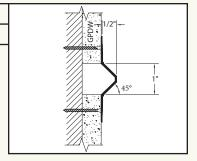
**BUY ONLINE** >

### **SERIES 930 SPECIAL SHAPES**

### PART NUMBER

931-VR-10

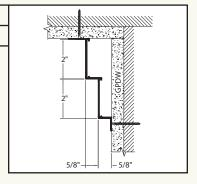
REVERSE "V" TRIM protrudes from wall for dimensional effect. Can also be used as a wall guard, similar to a chair rail. Also see 916.



### PART NUMBER

932-2X-20

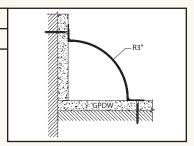
CEILING/WALL MOLDING for a decorative effect. Internal splice boss for joint alignment.



### PART NUMBER

933-IC-30

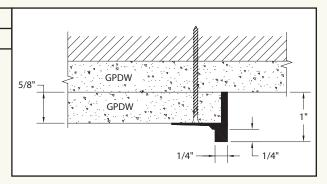
REVERSE INSIDE CORNER TRIM. Used to accent inside corner conditions. Also see 130-90.



### PART NUMBER

934-210-58

PROJECTION EDGE TRIM used with drywall step. Also see 941 and 947.



# FINAL FORMS I

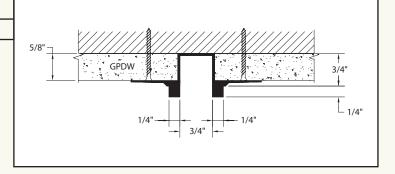


## SERIES 930

#### PART NUMBER

935-534-58

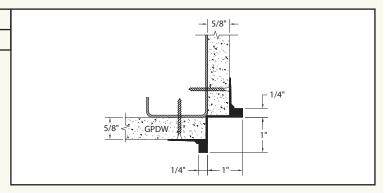
PROJECTION WALL REVEAL Also see 941 and 947.



### PART NUMBER

936-CR-58

PROJECTION CORNER REVEAL TRIM Also see 941 and 947.



### PART NUMBER

937-WB-825

PROJECTION WALL BASE can be provided iwth brite or brushed finish insert. Also see 941 and 947.

