FINAL FORMS II

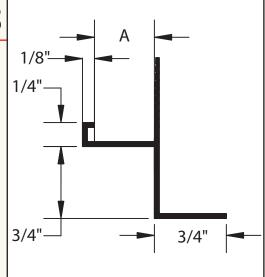


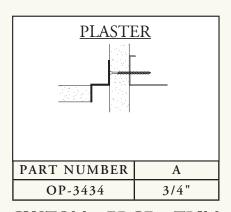
UNIQUE TRIMS AND SHAPES IN PREFINISHED ALUMINUM

BUY ONLINE >

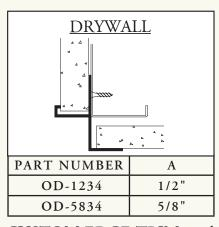
O CORNER REVEAL TRIMS

Trims are available in clear satin anodized or painted finishes.

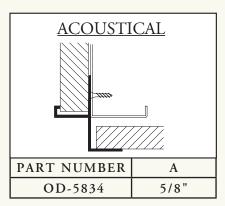




CUSTOM EDGE TRIM creates a reveal between plaster fascia and soffit. The horizontal leg supports gypsum board, acoustical or metal panels. The profile functions as a screed.



CUSTOM EDGE TRIM used to create a reveal at fascia/soffit transition of gypsum board.



CUSTOM EDGE TRIM creates a reveal between plaster fascia and soffit. The horizontal leg supports gypsum board, acoustical or metal panels. The profile functions as a screed.

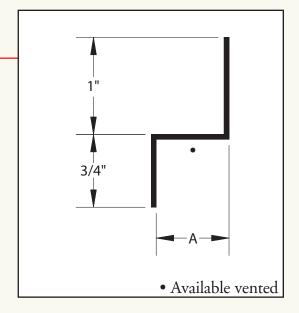
FINAL FORMS II



UNIQUE TRIMS AND SHAPES IN PREFINISHED ALUMINUM

P REVEAL TRIMS

Trims are available in clear satin anodized or painted finishes.



PART NUMBER	A
PR-3412 •	1/2"
PR-3434 •	3/4"
PR-3410 •	1"

CUSTOM EDGE TRIM can be used as a reveal screed at perimeter or a separation between plaster and a dissimilar abutting material. When vented, the reveal will act as an air vent and provides a clean screed for plaster material.

